



The Original, Sanitary Y-Body Check Valve

45BYMP Check Valve

Application

The 45BYMP Check Valve is designed for use in sanitary stainless steel pipe systems to prevent reverse product flow. The valve can be installed in either a vertical or horizontal position.

Working principle

When liquid under normal pressure enters the inlet of the 45BYMP Check Valve, an elastomeric ball is pushed upward into the "Y" branch (lower pressure area) of the valve. When the liquid flow stops, the pressure within the valve equalizes, and the ball will return from the "Y" branch of the valve, and rest itself against the smaller diameter of the valve near its inlet. Should a reverse flow situation occur, the opposing pressure of the fluid will seat the ball firmly against the inlet of the valve, preventing reverse flow.

Standard Design

The valve consists of a single-piece, stainless steel body with an elastomeric ball (see Options for materials available). The "Y" branch of the valve maintains a Tri-Clamp® connection along with an associated Tri-Clamp, end-cap, and NBR gasket. The valve is polished internally and externally and is authorized to carry the 3A symbol.

Size

- Available in sizes from 11/2" to 3".

Connections

- Tri-Clamp
- Weld connections.

Technical Data

Max. product pressure

Min. product pressure Temperature range

Materials

Product wetted steel parts Other steel parts Product wetted parts Finish 200 PSI (contact Alfa Laval for higher PSI) 1 PSI - to unseat check ball based on elastomer choice

Stainless steel AISI 316L Stainless steel AISI 304 See option list below 32 Ra standard



45BYMP Y-Body Check Valve.

Options Ball Material

- Buna
- EPDM
- SFY
- Nylon (max. 140°F)

Gasket Material

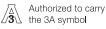
- NBR (standard)

Ordering

Please state the following when ordering:

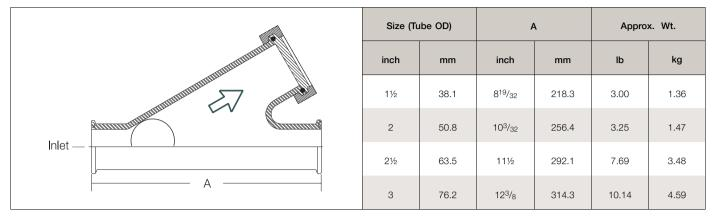
- Connection size
- Connection type
- Check ball material





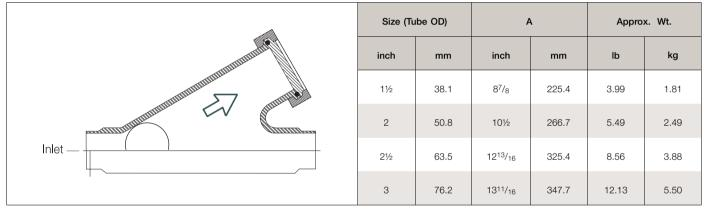
Ball Check Valves

45BYMP-Size-Ball Mat'l*



End Connection: Tri-Clamp®

L45BYWW-Size-Ball Mat'l*



End Connection: Tri-Clamp® Valve Material: 316L Stainless Steel

All dimensions are for identification purposes only.

45BY-Size-02-Ball Mat'l*, Replacement Balls

Size (Tube OD)		Size (Ball)	
inch	mm	inch	mm
1½	38.1	1 ⁵ /8	41.3
2	50.8	2 ¹ /8	54.0
21⁄2	63.5	3½	88.9
3	76.2	4 ¹ /8	104.8

*Ball Material:

U = Buna Ball

N = Nylon Ball

SF = Viton Ball

E = EPDM

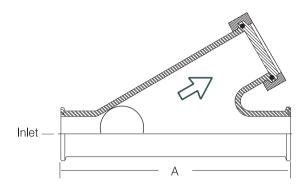


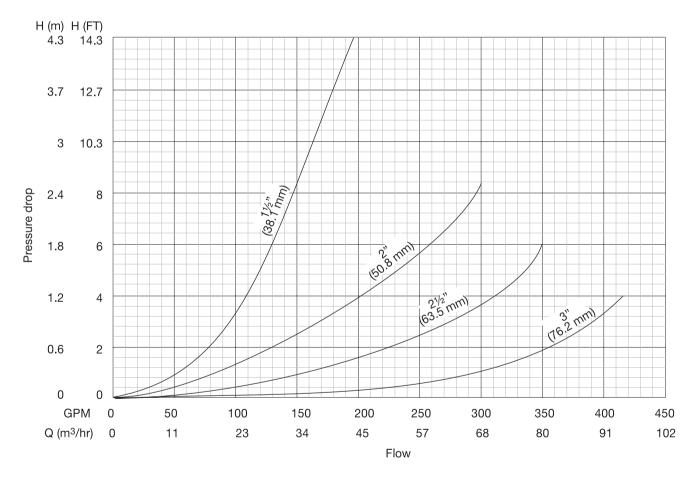


Pressure Drop Curves

Model 45BYMP Ball Check Valve

All curves are tested pressure drop curves, not certified, and should be applied for guideline purposes only. Performance curves are based on tests using 68°F (20°C) water.





ESE00520ENUS 0705



The information contained herein is correct at the time of issue, but may be subject to change without prior notice.

